

# Bar Journal Readership Survey

April 2014

#### Summary

The survey was sent via two e-blasts to 40,501 members of the State Bar of Michigan in April and May 2013. For the first e-blast, 12,775 members opened the e-mail and 4,289 clicked on the link to open the survey. In response to a second, reminder e-blast, 12,274 opened the e-mail and 1,270 clicked on the survey link. A total of 4,322 members responded to the survey.

### I. Respondent demographics

- A. Approximately one-quarter of respondents have been State Bar members for 10 years or less, 40 percent have been practicing between 11 and 30 years, and just over 34 percent have been in practice for more than 30 years.
- B. Sixty-one percent of respondents are in private practice, 21 percent work for the government, 13 percent work as in-house counsel, and just over 4 percent are in academia.
- C. Among respondents in private practice, 30 percent are solo practitioners, 20 percent are in small firms (2–10 lawyers), 8 percent are in mid-size firms (11–50 lawyers), and another 8 percent are in large firms (50 or more attorneys).
- D. In terms of section membership, the greatest response to the survey came from the following 10 sections:
  - (1) Probate and Estate Planning (17.42%)
  - (2) Real Property Law (16.83%)
  - (3) Family Law (14.45%)
  - (4) Business Law (14.31%)
  - (5) Criminal Law (12.72%)
  - (6) Young Lawyers (10.92%)
  - (7) Litigation (10.61%)
  - (8) Labor and Employment Law (9.68%)
  - (9) Negligence Law (8.02%)
  - (10) General Practice (7.43%)

### II. Respondents' reading habits

- A. Nearly 54 percent of respondents said they either read or browsed all 11 issues of the *Journal* over the past year, 13.5 percent said they read or browsed 8–10 issues, 16 percent read or browsed 4–7 issues, nearly 14 percent read or browsed 1–3 issues, and 2.5 percent said they neither read nor browsed a single issue over the past year.
- B. A little more than 84 percent of respondents said they read the print version of the *Journal*, 14.25 percent said they read the online version, and 8.25 percent said they read the new digital version. Nearly 83 percent of respondents also said they do not expect to change from their current format preference (e.g., from print to digital) during the next three years.
- C. Excluding advertising, nearly 50 percent of respondents said they typically read less than one-half of an issue's total content, 35.85 percent said they typically read one-half or more of an issue's total content, 10 percent said they typically read almost all of an issue's total content, and 4.5 percent said they weren't sure how much of an issue's total content they typically read.
- D. With respect to advertising, 56.25 percent of respondents said they never used the *Journal's* advertisements when looking for information on products, services, or employment; 41.64 percent said they occasionally used the advertisements for those purposes, and only 2.11 percent of respondents said they frequently did so.
- E. Concerning respondents' reading habits, the Orders of Discipline are the most frequently read, followed by In Memoriam, the Plain Language column, and the Michigan Supreme Court pages.
- F. In excess of 90 percent of respondents said the current typeface used in the *Journal* was readable and should be retained.

#### III. Respondents' preferences regarding article/issue content

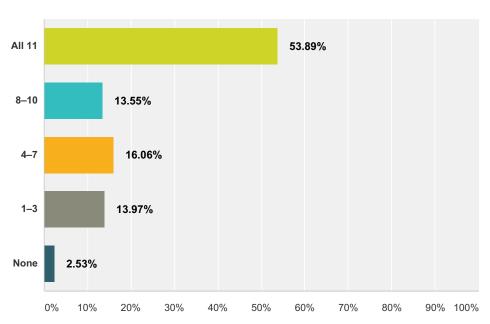
- A. More than 78 percent of respondents said the *Journal* publishes articles in their practice area or area(s) of interest that are helpful to their practice.
- B. In terms of article content, 47.5 percent of respondents said they typically browsed *Journal* articles, 42.76 percent said they both read and browsed article content, and nearly 10 percent said they typically read (as opposed to browsed) article content.
- C. More than 36 percent of respondents said they were more likely to read a theme article than a general-interest article, and 12.5 percent said the converse; 51.15 percent said that whether an article was a theme or general-interest article made no difference in their decision as to whether to read the article.

- D. Nearly 70 percent of respondents said they read both theme and general-interest articles, 14.16 percent said they read mostly theme articles, and 6.26 percent said they read mostly general-interest articles. Very few respondents said they read only theme or only general-interest articles. Nearly 74 percent of respondents said that the cooperation (peer review) of the sponsoring SBM sections did not influence their decision to read theme articles.
- E. Nearly three-quarters of respondents said that mixing theme issue content with general content over the year would not make a difference in their decision whether to read a theme article, 18.54 percent said they would be more likely to read theme issue content if it were mixed with general content throughout the year, and 6.5 percent said that such a change would not make it more likely they would read these articles.
- F. Focusing on theme issues over the past 1–2 years, 41.66 percent of respondents said they browsed all issues, 29.18 percent said they read a few issues thoroughly, and 21.69 percent said they browsed only a few issues. More than 5 percent said they read thoroughly all theme issues over the past 1–2 years and 2.18 percent of said they did not read or browse any theme issues.
- G. Focusing on general issues over the past 1–2 years, nearly 45 percent of respondents said they browsed all issues, nearly one-quarter read a few issues thoroughly, and 22.29 percent browsed only a few issues. Six percent of respondents said they read thoroughly all general issues over the last 1–2 years and 2 percent said they did not read or browse any general issues.
- H. Nearly 67 percent of respondents said they infrequently read theme issues unrelated to their practice areas, 21 percent said they almost always read theme issues unrelated to their practice areas, 8.81 percent said they never read theme issues unrelated to their practice areas, and 3.41 percent said they always do so.
- I. A little more than 68 percent of respondents said they infrequently read general articles unrelated to their practice areas, 22.4 percent said they almost always read general articles unrelated to their practice areas, 6.86 percent said they never read general articles unrelated to their practices areas, and 2.6 percent said they always do so.
- J. Focusing on a typical theme issue, 76.34 percent of respondents said they usually read 1–2 major articles, 15 percent said they read all major articles, and 8.5 percent said they don't usually read any major articles. Focusing on a typical general issue, 81.46 percent of respondents said they usually read 1–2 major articles, 11.45 percent said they read all major articles, and 7.09 percent said they did not usually read a single major article.

- K. More than 65 percent of respondents said their preference was to continue the current ratio of theme to general-interest issues, 18.5 percent said they would prefer to increase the number of general-interest issues, and 11.74 percent said they would prefer to increase the number of theme issues. Only 4 percent of respondents said their preference was to discontinue theme issues altogether.
- L. Focusing on practice-related articles, 55.15 percent of respondents said they preferred extremely detailed articles over broader articles.
- M. Nearly 53 percent of respondents said they almost always read the "fast facts" sidebars that accompany most articles, 27 percent said they only infrequently read them, 15.38 percent said they always read the fast facts, and only 4.7 percent said they never do so.

## Q1 Over the past year, how many issues of the Bar Journal did you read or browse?

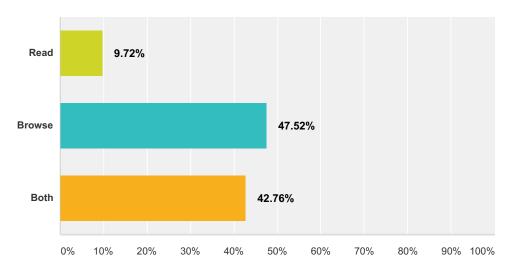




| Answer Choices | Responses |       |
|----------------|-----------|-------|
| All 11         | 53.89%    | 2,319 |
| 8–10           | 13.55%    | 583   |
| 4–7            | 16.06%    | 691   |
| 1–3            | 13.97%    | 601   |
| None           | 2.53%     | 109   |
| Total          |           | 4,303 |

# Q2 Do you typically read or browse the article content?

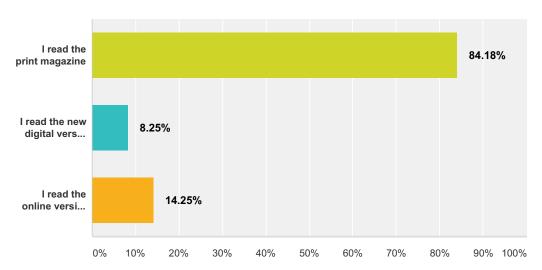
Answered: 4,249 Skipped: 73



| Answer Choices | Responses |       |
|----------------|-----------|-------|
| Read           | 9.72%     | 413   |
| Browse         | 47.52%    | 2,019 |
| Both           | 42.76%    | 1,817 |
| Total          |           | 4,249 |

## Q3 In what format do you read the Bar Journal? (Check all that apply.)

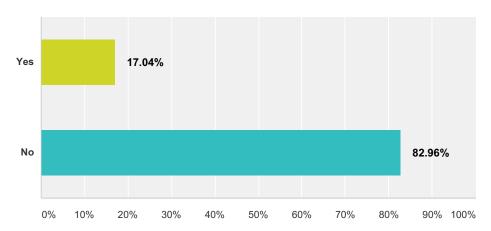
Answered: 4,253 Skipped: 69



| nswer Choices  | Responses |       |
|--|-----------|-------|
| I read the print magazine  | 84.18%    | 3,580 |
| I read the new digital version (zmag)  | 8.25%     | 351   |
| I read the online version from the SBM website (http://www.michbar.org/journal/) | 14.25%    | 606   |
| otal Respondents: 4,253  |           |       |

# Q4 Do you expect to change from your current format(s) to a new one in the next three years? (e.g., print to digital version)

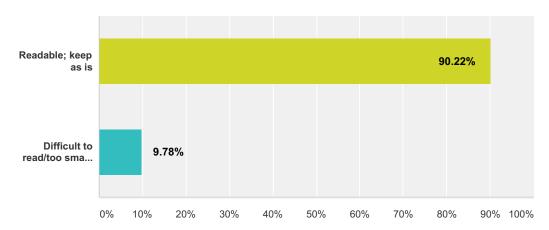
Answered: 4,238 Skipped: 84



| Answer Choices | Responses |       |
|----------------|-----------|-------|
| Yes            | 17.04%    | 722   |
| No             | 82.96%    | 3,516 |
| Total          |           | 4,238 |

# Q5 How would you describe the typeface used in the print Bar Journal?

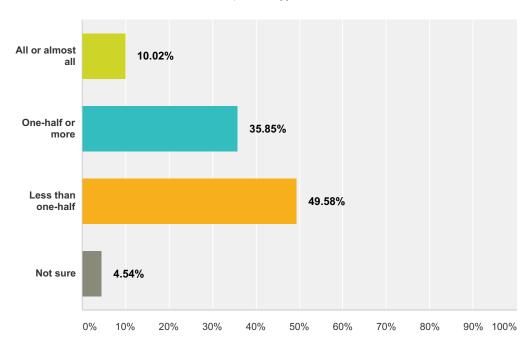
Answered: 4,214 Skipped: 108



| Answer Choices                                     | Responses |       |
|--|-----------|-------|
| Readable; keep as is                               | 90.22%    | 3,802 |
| Difficult to read/too small; enlarge the font size | 9.78%     | 412   |
| Total  |           | 4,214 |

# Q6 How much of an issue's total content, excluding advertising, do you typically read?

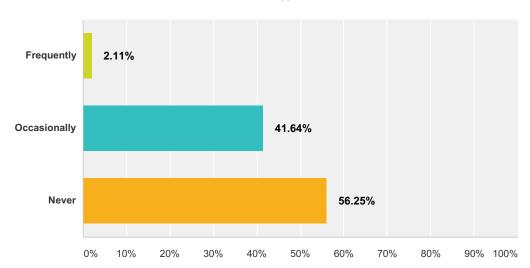
Answered: 4,270 Skipped: 52



| Answer Choices     | Responses           |
|--------------------|---------------------|
| All or almost all  | <b>10.02%</b> 428   |
| One-half or more   | <b>35.85%</b> 1,531 |
| Less than one-half | <b>49.58%</b> 2,117 |
| Not sure           | <b>4.54%</b> 194    |
| Total              | 4,270               |

# Q7 How often do you use the Bar Journal's advertisements as a resource when looking for information on products, services, or employment?





| Answer Choices | Responses          |    |
|----------------|--------------------|----|
| Frequently     | <b>2.11%</b> 9     | 90 |
| Occasionally   | <b>41.64%</b> 1,77 | 73 |
| Never          | <b>56.25%</b> 2,39 | 95 |
| Total          | 4,25               | 58 |

# Q8 Does the Bar Journal publish articles in your practice area or area(s) of interest that are useful to your practice?

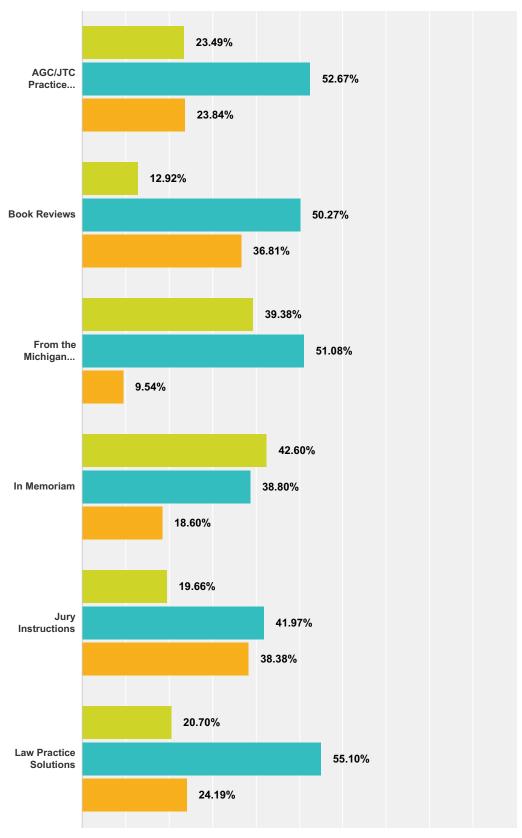
Answered: 3,339 Skipped: 983

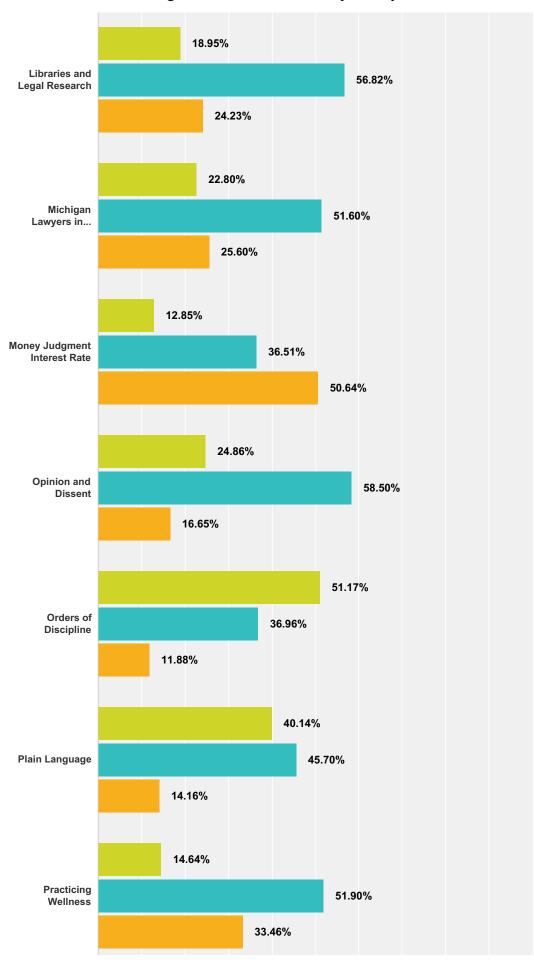
| Answer Choices                                     | Responses |       |
|--|-----------|-------|
| Yes. If so, indicate which areas.                  | 78.44%    | 2,619 |
| No. What areas get missed? Are any overemphasized? | 28.66%    | 957   |

Individual responses available on request to Inovak@mail.michbar.org.

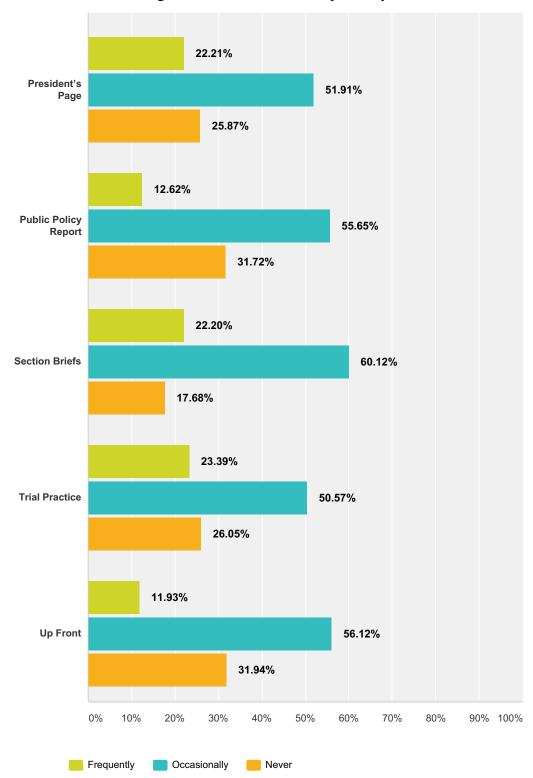
# Q9 Indicate how often you read each of the following regular or monthly features in the Bar Journal:

Answered: 4,251 Skipped: 71





10 / 38



|                                 | Frequently | Occasionally | Never  | Total |
|---------------------------------|------------|--------------|--------|-------|
| AGC/JTC Practice Pointers       | 23.49%     | 52.67%       | 23.84% |       |
|                                 | 944        | 2,117        | 958    | 4,019 |
| Book Reviews                    | 12.92%     | 50.27%       | 36.81% |       |
|                                 | 522        | 2,031        | 1,487  | 4,040 |
| From the Michigan Supreme Court | 39.38%     | 51.08%       | 9.54%  |       |
|                                 | 1,618      | 2,099        | 392    | 4,109 |

| In Memoriam                  | 42.60% | 38.80% | 18.60% |      |
|------------------------------|--------|--------|--------|------|
|                              | 1,768  | 1,610  | 772    | 4,15 |
| Jury Instructions            | 19.66% | 41.97% | 38.38% |      |
|                              | 799    | 1,706  | 1,560  | 4,06 |
| Law Practice Solutions       | 20.70% | 55.10% | 24.19% |      |
|                              | 842    | 2,241  | 984    | 4,06 |
| Libraries and Legal Research | 18.95% | 56.82% | 24.23% |      |
|                              | 760    | 2,279  | 972    | 4,01 |
| Michigan Lawyers in History  | 22.80% | 51.60% | 25.60% |      |
|                              | 934    | 2,114  | 1,049  | 4,0  |
| Money Judgment Interest Rate | 12.85% | 36.51% | 50.64% |      |
|                              | 520    | 1,477  | 2,049  | 4,0  |
| Opinion and Dissent          | 24.86% | 58.50% | 16.65% |      |
|                              | 1,011  | 2,379  | 677    | 4,0  |
| Orders of Discipline         | 51.17% | 36.96% | 11.88% |      |
|                              | 2,128  | 1,537  | 494    | 4,1  |
| Plain Language               | 40.14% | 45.70% | 14.16% |      |
|                              | 1,653  | 1,882  | 583    | 4,1  |
| Practicing Wellness          | 14.64% | 51.90% | 33.46% |      |
|                              | 590    | 2,091  | 1,348  | 4,0  |
| President's Page             | 22.21% | 51.91% | 25.87% |      |
|                              | 911    | 2,129  | 1,061  | 4,1  |
| Public Policy Report         | 12.62% | 55.65% | 31.72% |      |
|                              | 507    | 2,235  | 1,274  | 4,0  |
| Section Briefs               | 22.20% | 60.12% | 17.68% |      |
|                              | 908    | 2,459  | 723    | 4,0  |
| Trial Practice               | 23.39% | 50.57% | 26.05% |      |
|                              | 951    | 2,056  | 1,059  | 4,0  |
| Up Front                     | 11.93% | 56.12% | 31.94% |      |
| •                            | 467    | 2,196  | 1,250  | 3,9  |

# Q10 What is your primary reason for reading the Bar Journal?

Answered: 3,271 Skipped: 1,051

Individual responses available on request to Inovak@mail.michbar.org.

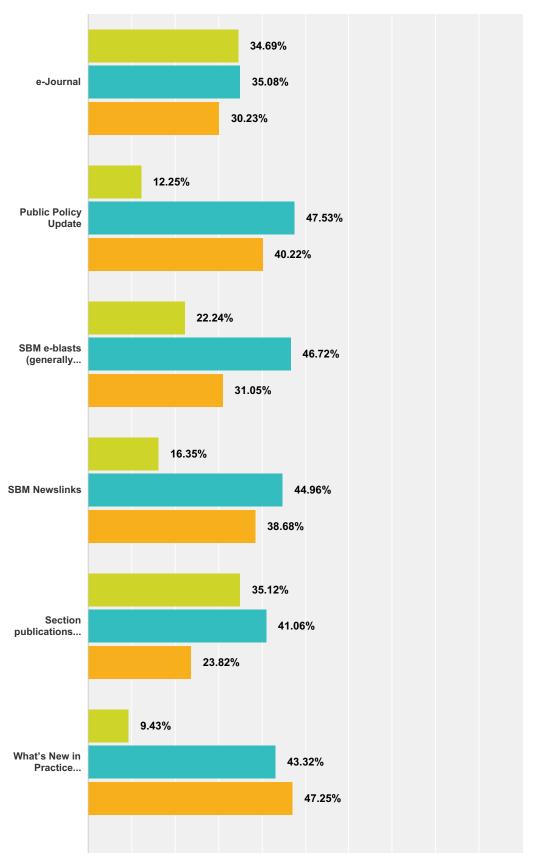
# Q11 How could we improve the Bar Journal to encourage you to read it more often or more thoroughly?

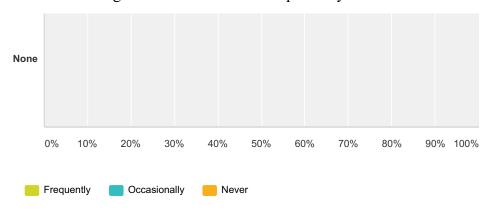
Answered: 2,185 Skipped: 2,137

Individual responses available on request to Inovak@mail.michbar.org.

## Q12 Please indicate how often you read the following State Bar publications?

Answered: 4,205 Skipped: 117

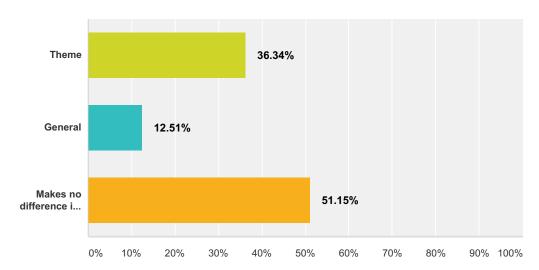




|   | Frequently | Occasionally | Never  | Total |
|---|------------|--------------|--------|-------|
| e-Journal   | 34.69%     | 35.08%       | 30.23% |       |
|   | 1,437      | 1,453        | 1,252  | 4,142 |
| Public Policy Update  | 12.25%     | 47.53%       | 40.22% |       |
|   | 499        | 1,937        | 1,639  | 4,075 |
| SBM e-blasts (generally monthly)                                | 22.24%     | 46.72%       | 31.05% |       |
|   | 911        | 1,914        | 1,272  | 4,09  |
| SBM Newslinks   | 16.35%     | 44.96%       | 38.68% |       |
|   | 659        | 1,812        | 1,559  | 4,03  |
| Section publications (newsletters, journals, seminar materials) | 35.12%     | 41.06%       | 23.82% |       |
|   | 1,448      | 1,693        | 982    | 4,12  |
| What's New in Practice Management                               | 9.43%      | 43.32%       | 47.25% |       |
|   | 379        | 1,741        | 1,899  | 4,01  |
| None  | 0.00%      | 0.00%        | 0.00%  |       |
|   | 0          | 0            | 0      |       |

# Q13 Are you more likely to read a theme article or a general article?

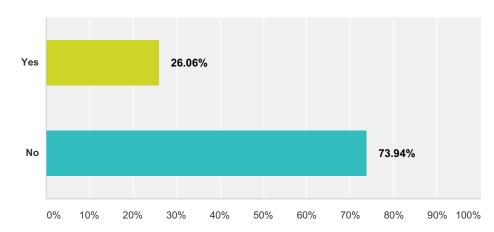
Answered: 4,235 Skipped: 87



| Answer Choices                     | Responses |       |
|------------------------------------|-----------|-------|
| Theme                              | 36.34%    | 1,539 |
| General                            | 12.51%    | 530   |
| Makes no difference in my decision | 51.15%    | 2,166 |
| Total                              |           | 4,235 |

### Q14 Does the cooperation/peer review of the sponsoring SBM section (most themeissue articles are reviewed by a section member) influence your decision to read theme articles?

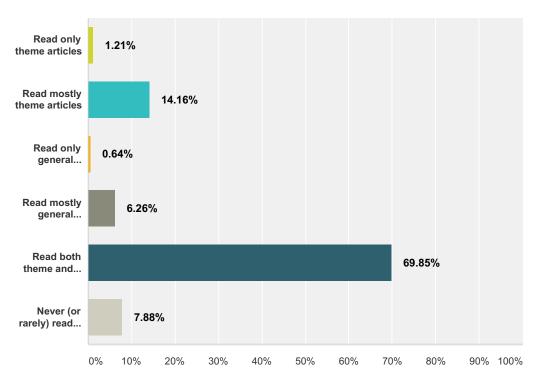
Answered: 4,155 Skipped: 167



| Answer Choices | Responses |       |
|----------------|-----------|-------|
| Yes            | 26.06%    | 1,083 |
| No             | 73.94%    | 3,072 |
| Total          |           | 4,155 |

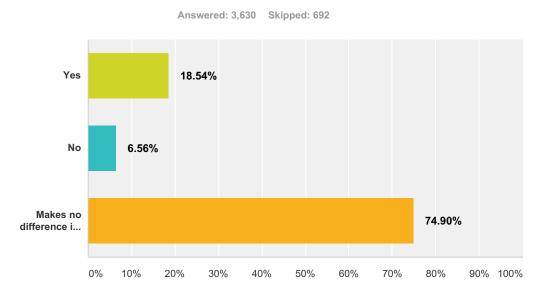
# Q15 Indicate your typical reading habits of articles:

Answered: 4,203 Skipped: 119



| nswer Choices                        | Responses |       |
|--------------------------------------|-----------|-------|
| Read only theme articles             | 1.21%     | 51    |
| Read mostly theme articles           | 14.16%    | 595   |
| Read only general articles           | 0.64%     | 27    |
| Read mostly general articles         | 6.26%     | 263   |
| Read both theme and general articles | 69.85%    | 2,936 |
| Never (or rarely) read articles      | 7.88%     | 331   |
| otal                                 |           | 4,203 |

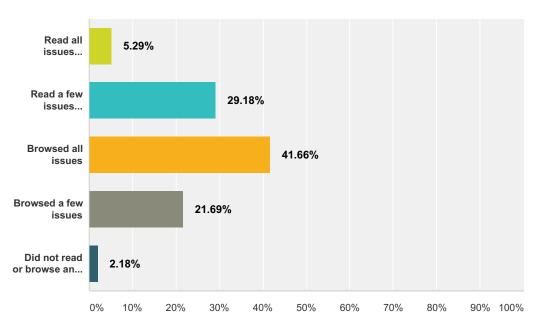
# Q16 If you rarely read theme articles, would you be more likely to read theme-issue content if it were mixed with general content throughout the year?



| Answer Choices                     | Responses |       |
|------------------------------------|-----------|-------|
| Yes                                | 18.54%    | 673   |
| No                                 | 6.56%     | 238   |
| Makes no difference in my decision | 74.90%    | 2,719 |
| Total                              |           | 3,630 |

# Q17 Thinking about theme issues over the past 1–2 years, please choose the response that best describes your reading behavior:

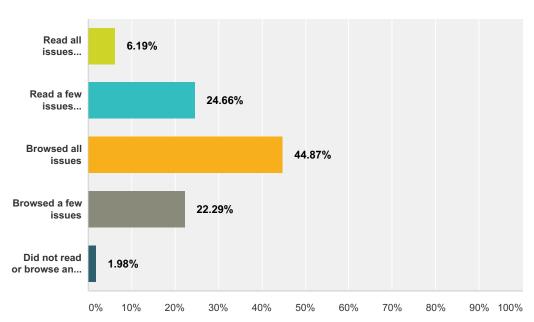




| Answer Choices                    | Responses |       |
|-----------------------------------|-----------|-------|
| Read all issues thoroughly        | 5.29%     | 221   |
| Read a few issues thoroughly      | 29.18%    | 1,220 |
| Browsed all issues                | 41.66%    | 1,742 |
| Browsed a few issues              | 21.69%    | 907   |
| Did not read or browse any issues | 2.18%     | 91    |
| Total                             |           | 4,181 |

# Q18 Thinking about general issues over the past 1–2 years, please choose the response that best describes your reading behavior:

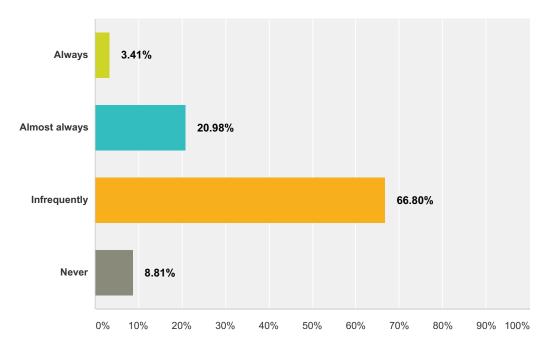




| Answer Choices                    | Responses |       |
|-----------------------------------|-----------|-------|
| Read all issues thoroughly        | 6.19%     | 259   |
| Read a few issues thoroughly      | 24.66%    | 1,032 |
| Browsed all issues                | 44.87%    | 1,878 |
| Browsed a few issues              | 22.29%    | 933   |
| Did not read or browse any issues | 1.98%     | 83    |
| Total                             |           | 4,185 |

# Q19 How often do you read theme issues not related to your practice area or area(s) of interest?

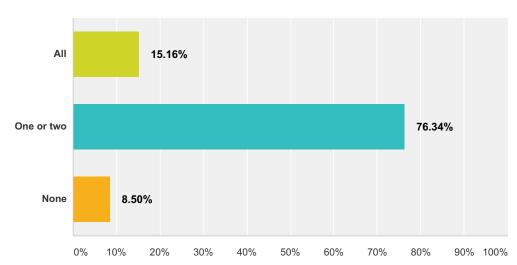
Answered: 4,190 Skipped: 132



| Answer Choices | Responses |       |
|----------------|-----------|-------|
| Always         | 3.41%     | 143   |
| Almost always  | 20.98%    | 879   |
| Infrequently   | 66.80%    | 2,799 |
| Never          | 8.81%     | 369   |
| Total          |           | 4,190 |

# Q20 In a typical theme issue, how many major articles do you read?

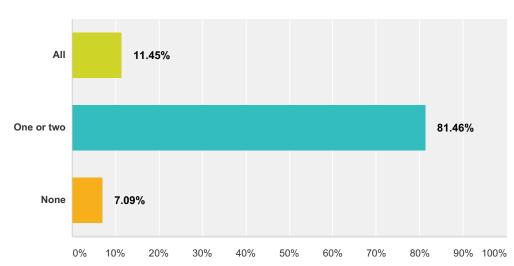
Answered: 4,129 Skipped: 193



| Answer Choices | Responses |       |
|----------------|-----------|-------|
| All            | 15.16%    | 626   |
| One or two     | 76.34%    | 3,152 |
| None           | 8.50%     | 351   |
| Total          |           | 4,129 |

# Q21 In a typical general issue, how many major articles do you read?

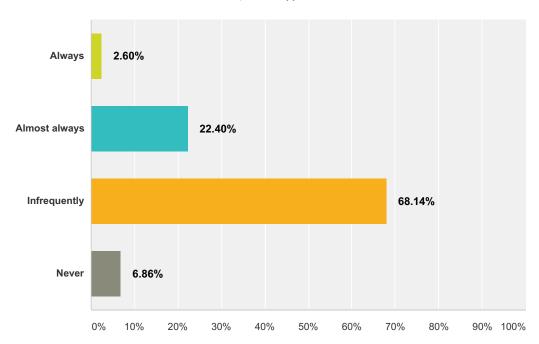




| Answer Choices | Responses |       |
|----------------|-----------|-------|
| All            | 11.45%    | 476   |
| One or two     | 81.46%    | 3,388 |
| None           | 7.09%     | 295   |
| Total          |           | 4,159 |

# Q22 How often do you read general articles not related to your practice area or area(s) of interest?

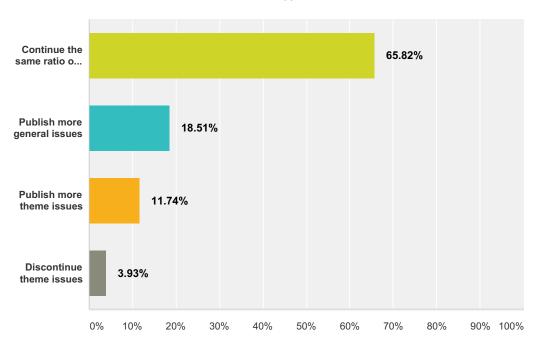
Answered: 4,197 Skipped: 125



| Answer Choices | Responses |       |
|----------------|-----------|-------|
| Always         | 2.60%     | 109   |
| Almost always  | 22.40%    | 940   |
| Infrequently   | 68.14%    | 2,860 |
| Never          | 6.86%     | 288   |
| Total          |           | 4,197 |

### Q23 Would you prefer to:

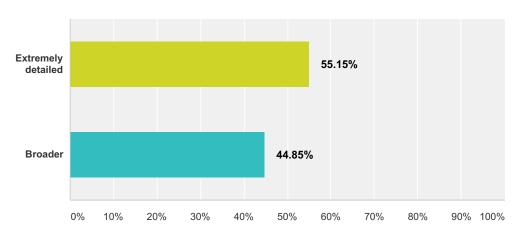
Answered: 4,046 Skipped: 276



| Answer Choices                                     | Responses |       |
|--|-----------|-------|
| Continue the same ratio of theme to general issues | 65.82%    | 2,663 |
| Publish more general issues                        | 18.51%    | 749   |
| Publish more theme issues                          | 11.74%    | 475   |
| Discontinue theme issues                           | 3.93%     | 159   |
| Total  |           | 4,046 |

# Q24 For practice-related articles, do you prefer extremely detailed or broader articles?

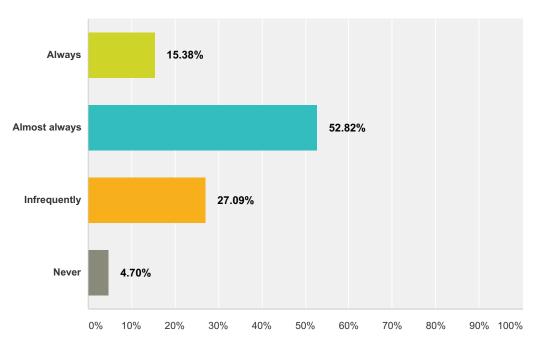
Answered: 4,018 Skipped: 304



| Answer Choices     | Responses           |
|--------------------|---------------------|
| Extremely detailed | <b>55.15%</b> 2,216 |
| Broader            | <b>44.85%</b> 1,802 |
| Total              | 4,018               |

# Q25 How often do you read the sidebars with "fast facts" that accompany most articles?

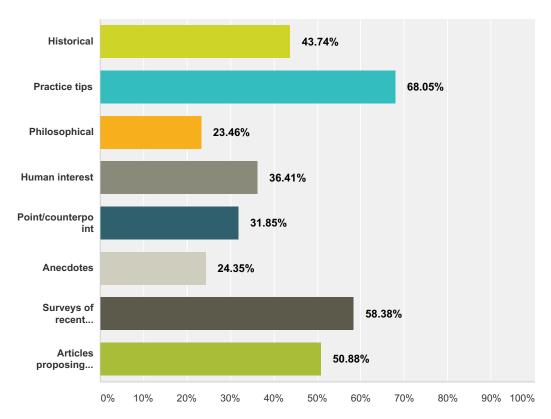
Answered: 4,167 Skipped: 155



| Answer Choices | Responses |       |
|----------------|-----------|-------|
| Always         | 15.38%    | 641   |
| Almost always  | 52.82%    | 2,201 |
| Infrequently   | 27.09%    | 1,129 |
| Never          | 4.70%     | 196   |
| Total          |           | 4,167 |

# Q26 What types of general articles most interest you? (Check all that apply.)

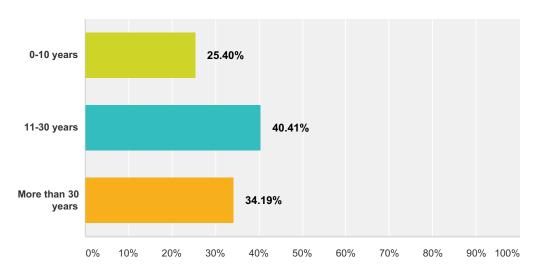
Answered: 4,147 Skipped: 175



| nswer Choices  | Responses |       |
|--|-----------|-------|
| Historical   | 43.74%    | 1,814 |
| Practice tips  | 68.05%    | 2,822 |
| Philosophical  | 23.46%    | 973   |
| Human interest   | 36.41%    | 1,510 |
| Point/counterpoint   | 31.85%    | 1,321 |
| Anecdotes  | 24.35%    | 1,010 |
| Surveys of recent developments   | 58.38%    | 2,421 |
| Articles proposing legislation, new policies, changes to practice requirements | 50.88%    | 2,110 |
| otal Respondents: 4,147  |           |       |

# Q27 How long have you been a member of the State Bar of Michigan?

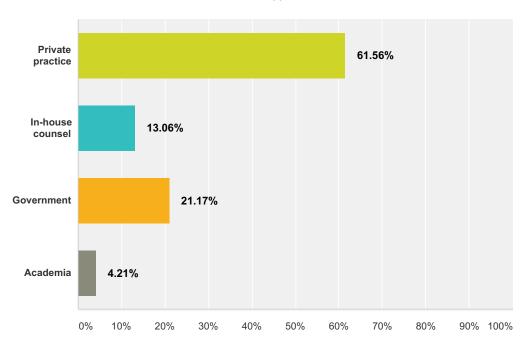
Answered: 4,224 Skipped: 98



| Answer Choices     | Responses |       |
|--------------------|-----------|-------|
| 0-10 years         | 25.40%    | 1,073 |
| 11-30 years        | 40.41%    | 1,707 |
| More than 30 years | 34.19%    | 1,444 |
| Total              |           | 4,224 |

### Q28 What is the primary nature of your job?

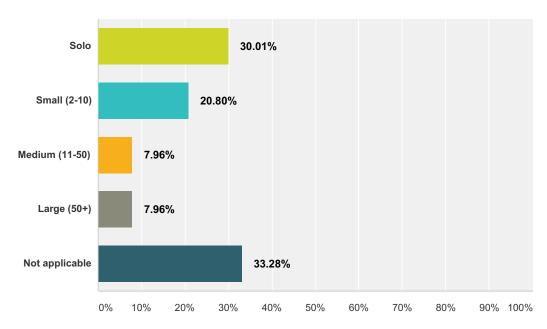
Answered: 3,660 Skipped: 662



| Answer Choices   | Responses           |
|------------------|---------------------|
| Private practice | <b>61.56%</b> 2,253 |
| In-house counsel | <b>13.06%</b> 478   |
| Government       | <b>21.17%</b> 775   |
| Academia         | <b>4.21%</b> 154    |
| Total            | 3,660               |

# Q29 If you are in private practice, indicate the size of your practice:

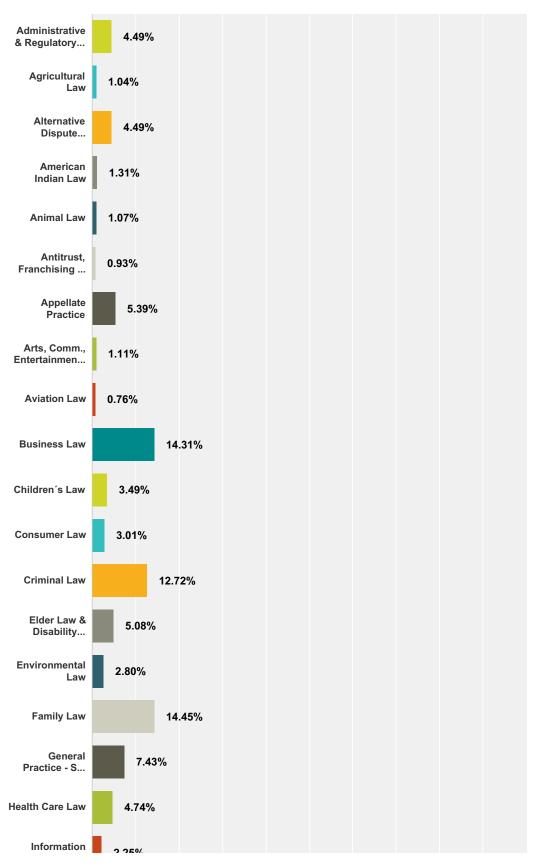
Answered: 3,606 Skipped: 716

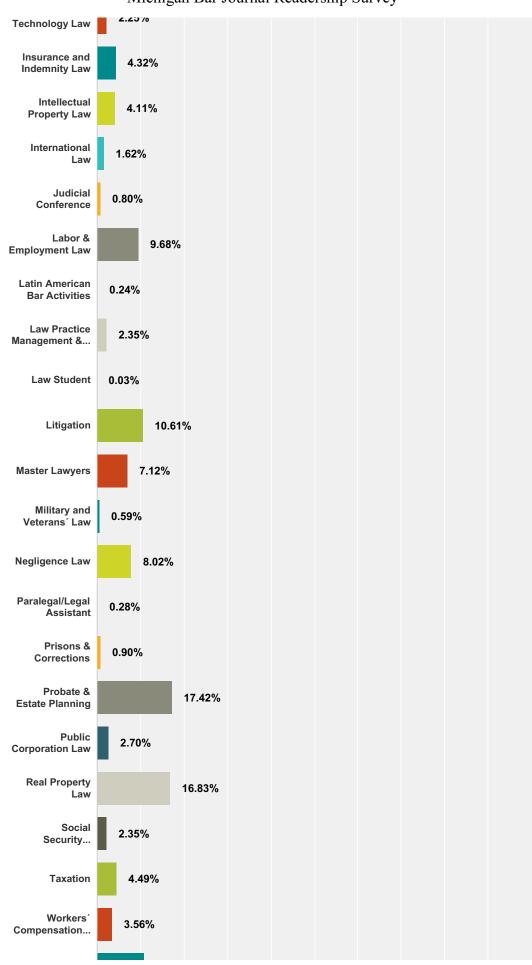


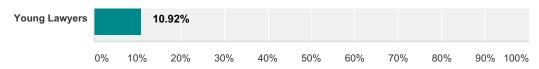
| Answer Choices | Responses |       |
|----------------|-----------|-------|
| Solo           | 30.01%    | 1,082 |
| Small (2-10)   | 20.80%    | 750   |
| Medium (11-50) | 7.96%     | 287   |
| Large (50+)    | 7.96%     | 287   |
| Not applicable | 33.28%    | 1,200 |
| Total          |           | 3,606 |

## Q30 Indicate your SBM section membership (Check all that apply.)

Answered: 2,893 Skipped: 1,429







| ver Choices                                    | Responses |  |
|--|-----------|--|
| Administrative & Regulatory Law                | 4.49%     |  |
| Agricultural Law                               | 1.04%     |  |
| Alternative Dispute Resolution                 | 4.49%     |  |
| American Indian Law                            | 1.31%     |  |
| Animal Law                                     | 1.07%     |  |
| Antitrust, Franchising & Trade Regulation      | 0.93%     |  |
| Appellate Practice                             | 5.39%     |  |
| Arts, Comm., Entertainment & Sports            | 1.11%     |  |
| Aviation Law                                   | 0.76%     |  |
| Business Law                                   | 14.31%    |  |
| Children's Law                                 | 3.49%     |  |
| Consumer Law                                   | 3.01%     |  |
| Criminal Law                                   | 12.72%    |  |
| Elder Law & Disability Rights                  | 5.08%     |  |
| Environmental Law                              | 2.80%     |  |
| Family Law                                     | 14.45%    |  |
| General Practice - Solo & Small Firm           | 7.43%     |  |
| Health Care Law                                | 4.74%     |  |
| Information Technology Law                     | 2.25%     |  |
| Insurance and Indemnity Law                    | 4.32%     |  |
| Intellectual Property Law                      | 4.11%     |  |
| International Law                              | 1.62%     |  |
| Judicial Conference                            | 0.80%     |  |
| Labor & Employment Law                         | 9.68%     |  |
| Latin American Bar Activities                  | 0.24%     |  |
| Law Practice Management & Legal Administrators | 2.35%     |  |
| Law Student                                    | 0.03%     |  |
| Litigation                                     | 10.61%    |  |

| 0.59%<br>8.02%<br>0.28%<br>0.90% |  |
|----------------------------------|--|
| 0.28%                            |  |
|                                  |  |
| 0.90%                            |  |
| 33277                            |  |
| 17.42%                           |  |
| 2.70%                            |  |
| 16.83%                           |  |
| 2.35%                            |  |
| 4.49%                            |  |
| 3.56%                            |  |
| 10.92%                           |  |
|                                  | 2.70%<br>16.83%<br>2.35%<br>4.49%<br>3.56% |

# Q31 Please provide any additional comments or suggestions regarding the Bar Journal that you would like the Publications and Website Advisory Committee to consider.

Answered: 488 Skipped: 3,834

Individual responses available on request to Inovak@mail.michbar.org.